
# Timing Mode: **SINGLE SHOT ON MAKE**Category: **TIMER SOLID STATE, 10 AMPS**

Series: **TH3XP** Dry Initiate switch

# **SOLID STATE TIMER, HIGH POWER**



PELCO COMPONENT TECHNOLOGIES • 855 227 3526



"Dry" Initiate with terminals for external pot or resistor shown.

## **TH3XP Timers**

TH3XP series solid state timers deliver reliable performance in high power applications, with a heat sink that spans the entire base of the unit.

TH3XP timers provide Single Shot on Make function and offer four time setting options: adjustable via integral or external pot, factory fixed internal, or fixed via external resistor.

external resistor.

Set variable time periods from

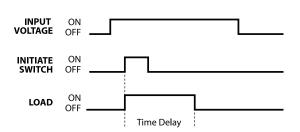
0.1 second up to 1000 seconds, for any range up to 24 hours. Specify fixed time periods in full seconds or hours.

# Single Shot on Make

Power must be applied to the input voltage terminals continuously. Upon closure of a Normally Open (N.O.) external initiate switch, the load is instantaneously energized and the time delay cycle starts.

Maintained closure or actuation of the external initiate switch during the delay cycle will not affect the time delay period.

When the delay period expires, the timer will reset to its original position and the timer is ready for another cycle.

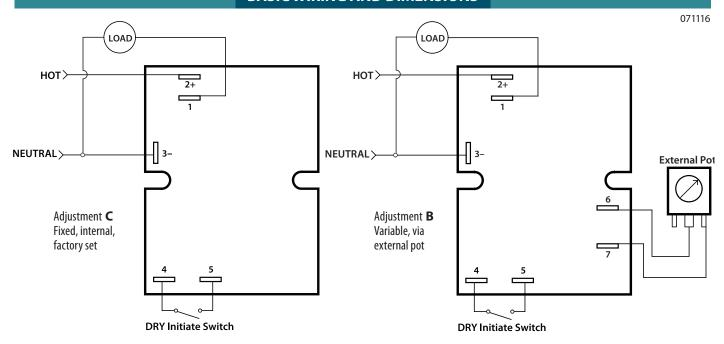


#### **FEATURES**

- Digital timing, solid state output
- 10 Amp continuous current handling
- 60 Amp AC single-cycle surge handling
- Factory fixed, variable or external timing adjustment
- ±0.1% Repeat accuracy
- Surface mount with two #8 or #10 screws

- Standard .25" QC terminals
- Totally encapsulated for protection from harsh environments
- 100% operational testing
- **71**.71
- RoHS compliant

#### **BASIC WIRING AND DIMENSIONS**



## **SPECIFICATIONS**

Input Voltage: 24, 120 or 230VAC $\pm$ 20%; , 50 / 60Hz,

Time delay: Adjustable from 0.1 second to 24 hours

1 sec., 10 sec., 100 sec., 1000 sec are standard

Special ranges available on request

**Repeatability:** ±0.5% under fixed conditions

Time delay accuracy: ±10% typical

Reset / Recycle Time: 150 milliseconds maximum

Initiate Time: 16 milliseconds

**Solid State Output Form:** 10 Amps steady state,

60 Amps inrush, 100 milliAmps minimum load

**Life Expectancy** No predictable failure if used within operating parameters

**Protection:** *Transient Protection:* 18 joules (MOV)

Dielectric Strength: 1800VAC RMS

**Temperature Ranges:** *Storage*: -40°C to +85°C

*Operating:* -25°C to +65°C

Physical Data: 2" x 2.7" case with heat sink,

Surface mount with two #8 or #10 screws, 0.25" QC terminals for input and output

# **OPTIONS SELECTION**

Mode of Operation	Series	Input Voltage	Examples of Time Ranges	Time Adjustment Method	Options
Single Shot on Make "Dry" Initiate	TH3XP 10 Amps	1 120VAC 50/60 Hz 2 230VAC 50/60 Hz 3 24VAC 50/60 Hz	VARIABLE TIME PERIODS  0001 0.1 to 1 sec. 0010 0.1 to 10 sec. 0100 1 to 100 sec. 1000 10 to 1000 sec. Any range up to 24 hours is available  FIXED TIME PERIODS  Specify time in full seconds (S) or hours (H)  Examples 400S is 400 seconds 05H5 is 5.5 hours	<ul> <li>A Variable, via integral pot</li> <li>B Variable, via external pot</li> <li>C Fixed, internal, factory set</li> <li>D Fixed, via external resistor</li> </ul>	<b>S</b> Special

