Timing Mode: **DELAY ON BREAK**

Category: TIMER SOLID STATE, 10 AMPS

Series: **TH3XML** Hot Initiate Switch

SOLID STATE TIMER, HIGH POWER



PELCO COMPONENT TECHNOLOGIES • 855 227 3526



"Hot" Initiate with Integral Pot shown.

TH3XML Timers

TH3XML series solid state timers deliver reliable performance in high power applications, with a heat sink that spans the entire base of the unit.

TH3XML timers provide Delay on Break function and offer four time setting options: adjustable via integral or external pot, factory fixed internal, or fixed via external resistor.



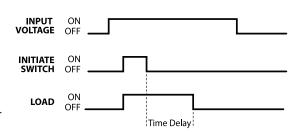
Set variable time periods from 0.1 second up to 1000 seconds, for any range up to 24 hours. Specify fixed time periods in full seconds or hours.

Delay on Break

Input voltage is applied continuously. Upon closure of the initiate switch the load is energized and remains energized as long as the switch is closed.

When the initiate switch opens, the load remains energized and the time delay is started.

At the end of the time delay the load is de-energized and the timer is ready for another cycle.

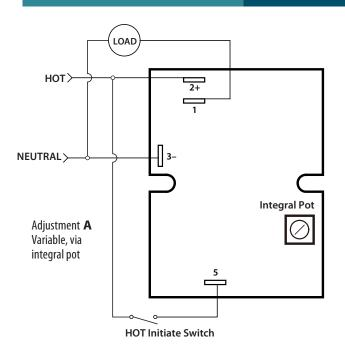


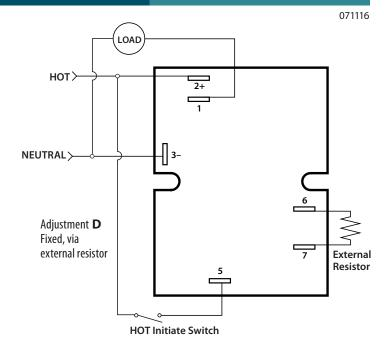
FEATURES

- Digital timing, solid state output
- 10 Amp continuous current handling
- 60 Amp AC single-cycle surge handling
- Factory fixed, variable or external timing adjustment
- ±0.1% Repeat accuracy
- Surface mount with two #8 or #10 scews

- Standard .25" QC terminals
- Totally encapsulated for protection from harsh environments
- 100% operational testing
- **71**.71
- RoHS compliant

BASIC WIRING AND DIMENSIONS





SPECIFICATIONS

Input Voltage: 24, 120 or 230VAC \pm 20%; , 50 / 60Hz,

Time delay: Adjustable from 0.1 second to 24 hours

1 sec., 10 sec., 100 sec., 1000 sec are standard

Special ranges available on request

 $\textbf{Repeatability:} \pm 0.5\% \text{ under fixed conditions}$

Time delay accuracy: ±10% typical

Reset / Recycle Time: 150 milliseconds maximum

Initiate Time: 16 milliseconds

Solid State Output Form: 10 Amps steady state, 60 Amps inrush, 100 milliAmps minimum load

Life Expectancy No predictable failure if used within operating parameters

Protection: *Transient Protection:* 18 joules (MOV) *Dielectric Strength:* 1800VAC RMS

Temperature Ranges: Storage: -40°C to +85°C Operating: -25°C to +65°C

Physical Data: 2" x 2.7" case with heat sink,

Surface mount with two #8 or #10 screws, 0.25" QC terminals for input and output

OPTIONS SELECTION

Mode of Operation	Series	Input Voltage	Examples of Time Ranges	Time Adjustment Method	Options
Delay On Break "HOT" Initiate	TH3XML 2 230VAC 50/60 Hz 2 230VAC 50/60 Hz 3 24VAC 50/60 Hz	VARIABLE TIME PERIODS 0001 0.1 to 1 sec. 0010 0.1 to 10 sec. 0100 1 to 100 sec. 1000 10 to 1000 sec. Any range up to 24 hours is available	 A Variable, via integral pot B Variable, via external pot C Fixed, internal, factory set 	S Special	
		FIXED TIME PERIODS Specify time in full seconds (S) or hours (H) Examples 400S is 400 seconds 05H5 is 5.5 hours	D Fixed, via external resistor		

